# ADVANCING THE FILO DEL SOL COPPER-GOLD-SILVER PROJECT IN SOUTH AMERICA

Corporate Presentation – January 2023





# CAUTIONARY STATEMENT



Certain statements made and information contained in this presentation constitutes "forward-looking information" and "forward-looking statements" within the meaning of applicable securities legislation (collectively, "forward-looking information"). The forward-looking information contained in this presentation is based on information available to the Company as of the date of this presentation. Except as required under applicable securities legislation, the Company does not intend, and does not assume any obligation, to update this forward-looking information. Generally, this forward-looking information can frequently, but not always, be identified by use of forward-looking terminology such as "plans", "expects" or "does not expect", "is expected", "budget", "scheduled", "estimates", "forecasts", "intends", "anticipates" or "does not anticipate", or "believes", or variations of such words and phrases or statements that certain actions, events, conditions or results "will", "may", "could", "would", "might" or "will be taken", "occur" or "be achieved" or the negative connotations thereof. All statements other than statements of historical fact may be forward-looking statements.

Forward-looking statements contained in this presentation include statements regarding the results of the Pre-Feasibility Study "PFS" and the anticipated capital and operating costs, sustaining costs, net present value, internal rate of return, payback period, process capacity, average annual metal production, average process recoveries, anticipated mining and processing methods, proposed PFS production schedule and metal production profile, anticipated construction period, anticipated mine life, expected recoveries and grades, expected SART (sulfidization, acidification, recycling and thickening) recovery and cost savings, anticipated production rates, infrastructure, social and environmental impact studies, availability of labour, tax rates and commodity prices that would support development of the Filo del Sol Project. Information concerning mineral resource/reserve estimates and the economic analysis thereof contained in the results of the PFS are also forward-looking statements in that they reflect a prediction of the mineralization that would be encountered, and the results of mining, if a mineral deposit were developed and mined. Although Filo Mining believes that the expectations reflected in such forward-looking statements and/or information are reasonable, undue reliance should not be placed on forward-looking statements since Filo Mining can give no assurance that such expectations will prove to be correct. These statements involve known and unknown risks, uncertainties and other factors that may cause actual results or events to differ materially from those anticipated in such forward-looking statements, including the risks, uncertainties and other factors identified in Filo's periodic filings with Canadian securities regulators, including the Company's Annual Information Form available under the Company's profile at www.sedar.com. In addition, these statements involve assumptions made with regard to the Company's ability to develop the Filo del Sol Project and to achieve the results outlined in the PFS; the ability to raise the capital required to fund construction and development of the Filo del Sol Project; and the results and impact of future exploration at Filo del Sol.

Statements relating to "mineral resources" are deemed to be forward-looking information, as they involve the implied assessment, based on certain estimates and assumptions that the mineral resources described can be profitably produced in the future.

The forward-looking statements contained in this presentation are made as at the date of this presentation and Filo does not undertake any obligations to publicly update and/or revise any of the included forward-looking statements, whether as a result of additional information, future events and/or otherwise, except as may be required by applicable securities laws. Forward-looking information is provided for the purpose of providing information about management's current expectations and plans and allowing investors and others to get a better understanding of the Company's operating environment. Forward-looking information is based on certain assumptions that the Company believes are reasonable, including that the current price of and demand for commodities will be sustained or will improve, the supply of commodities will remain stable, that the general business and economic conditions will not change in a material adverse manner, that financing will be available if and when needed on reasonable terms and that the Company will not experience any material labour dispute, accident, or failure of plant or equipment. These factors are not, and should not be construed as being, exhaustive. Although the Company has attempted to identify important factors that would cause actual results to differ materially from those contained in forward-looking information, there may be other factors that cause results not to be as anticipated, estimated, or intended. There can be no assurance that such statements will prove to be accurate, as actual results and future events could differ materially from those anticipated in such statements. All of the forward-looking information contained in this document is qualified by these cautionary statements. Readers are cautioned not to place undue reliance on forward-looking information due to the inherent uncertainty thereof.

#### **Estimates of Mineral Reserves and Mineral Resources**

Information regarding reserve and resource estimates has been prepared in accordance with Canadian standards, which differ from United States standards. The terms "Mineral Resource", "Measured Mineral Resource", "Indicated Mineral Resource", "Inferred Mineral Resource", "Proven Mineral Reserve" and "Probable Mineral Reserve" used in this presentation are Canadian mining terms as defined in accordance with NI 43-101 under guidelines set out in the Canadian Institute of Mining, Metallurgy and Petroleum ("CIM") Standards on Mineral Resources and Mineral Reserves adopted by the CIM Council on May 10, 2014. Without limiting the generality of the foregoing, these terms differ from standards in the United States included in U.S. Securities and Exchange Commission (the "SEC") subpart 1300 of SEC Regulation S-K. There is no assurance that the reserve or resource estimates that the Corporation reports under NI 43-101 would be the same had the Corporation prepared the reserve or resource estimates under the standards adopted under the SEC Rules. Accordingly, information contained here regarding descriptions of the Corporation's mineral deposits may not be comparable to similar information made public by United States companies subject to the reporting and disclosure requirements under the United States federal securities laws and the rules and regulations thereunder.

An "Inferred Mineral Resource" has a great amount of uncertainty as to its existence and as to its economic and legal feasibility. It is reasonably expected that the majority of "Inferred Mineral Resources" could be upgraded to "Indicated Mineral Resources" with continued exploration. Under Canadian rules, estimates of Inferred Mineral Resources may not form the basis of feasibility or other economic studies. Readers are cautioned not to assume that all or any part of Measured or Indicated Resources will ever be converted into Mineral Reserves. Readers are also cautioned not to assume that all or any part of an "Inferred Mineral Resource" is economically or legally mineable. "Mineral Resources" that are not Mineral Reserves" do not have demonstrated economic viability.

#### Non-IFRS Measures

This presentation refers to certain financial measures, such as pre-production capital costs, initial capital expenditures, sustaining capital expenditure, closure costs, C1 cash costs, payback period, undiscounted after-tax cash flow, and net present value, and other financial metrics which are not measures recognized under IFRS and do not have a standardized meaning prescribed by IFRS. In the mining industry, these are common performance measures but may not be comparable to similar measures presented by other issuers. The Company believes that, in addition to conventional measures prepared in accordance with IFRS, certain investors use this information to evaluate the Company's performance and ability to generate cash flow. Accordingly, it is intended to provide additional information and should not be considered in isolation or as a substitute for measures of performance prepared in accordance with IFRS.

#### **Qualified Persons**

Mr. Bob Carmichael, B.A.Sc., P. Eng., is the Qualified Person as defined by NI 43-101. Mr. Carmichael is Vice President, Exploration for the Company and has reviewed and approved the technical information contained in this presentation.

# FILO MINING CORP.





### **ADVANCED EXPLORATION**

Project – Filo del Sol (100% interest) Current Indicated Resource of:

- » 4.4 Million oz Gold
- 147 Million oz Silver
- » 3.1 Billion lbs Copper

### CAPITAL STRUCTURE

FIL	TSX, Nasdaq First North			
FLMMF	отсох			
\$23.94	Share Price (CAD)			
123 M	Issued & Outstanding Shares			
\$2.9 Billion	Market Cap. (CAD)			
\$28.11/\$12.94	52 week high/low (CAD)			

# ANALYST COVERAGE

BMO (A) Capital Markets **BMO Capital Markets** 

**Canaccord Genuity** 

**Cormark Securities** 

**Hannam & Partners** 

**Haywood Securities** 

**National Bank Financial** 

**Pareto Securities** 

PI Financial Corp

**RBC Capital Markets** 

**ROTH Capital Partners** 

Scotiabank

**SpareBank 1 Markets** 

Stifel GMP Canada

**TD Securities** 























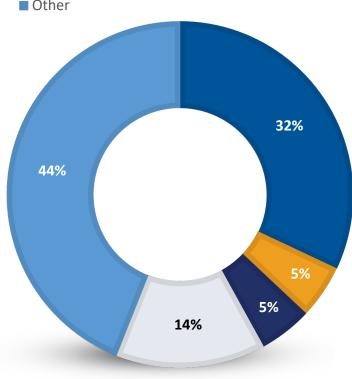








- Lundin Family Trusts
- BHP Group
- Board & Management
- Institutions
- Other



**LUNDIN**GROUP

# FILO DEL SOL PROJECT



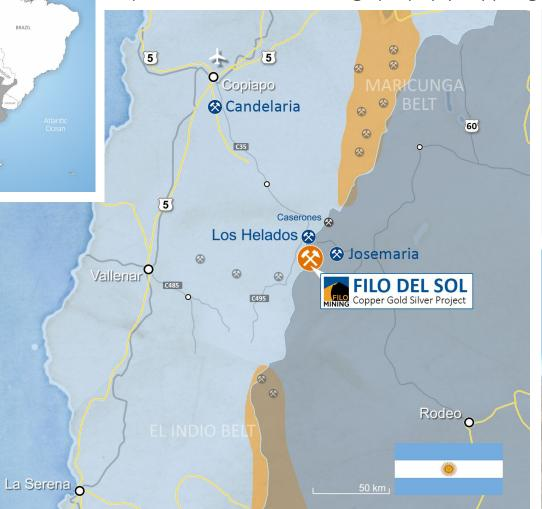
PERU BOLIVIA
Pacific
Ocean

Area of interest

ARGENTINA

Atlantic
Ocean

Filo del Sol hosts a high-sulphidation epithermal copper-gold-silver deposit associated with a large porphyry copper-gold system.



### Located in San Juan, Argentina & Chile



- » Vicuña an emerging giant copper district
- » Mining Integration and Complementation Treaty for cross-border projects
- » 12 km away from Josemaría advancing towards development
- » Nearby water source identified



# **INVESTMENT HIGHLIGHTS**





FILO DEL SOL: IMPOSSIBLE TO IGNORE



Existing Cu-Au-Ag resource, backstopped by a robust oxide project



Outstanding drilling results, extending continuous mineralization over 5km strike, 1km east-west, and almost 1.5km deep



High-grade breccia discovered in holes:

FSDH041, FSDH054, FSDH055C & FSDH057



8 rigs currently drilling; ramping up to 11 rigs later in the season

Lukas Lundin comments,

"...the potential size and scale of the Filo del Sol deposit is unparalleled to any project I have been involved with...

... Our drill results this season are truly exceptional, and rank amongst the best intercepts of my career...

...Filo del Sol is growing into one of the largest copper-gold-silver discoveries ever."

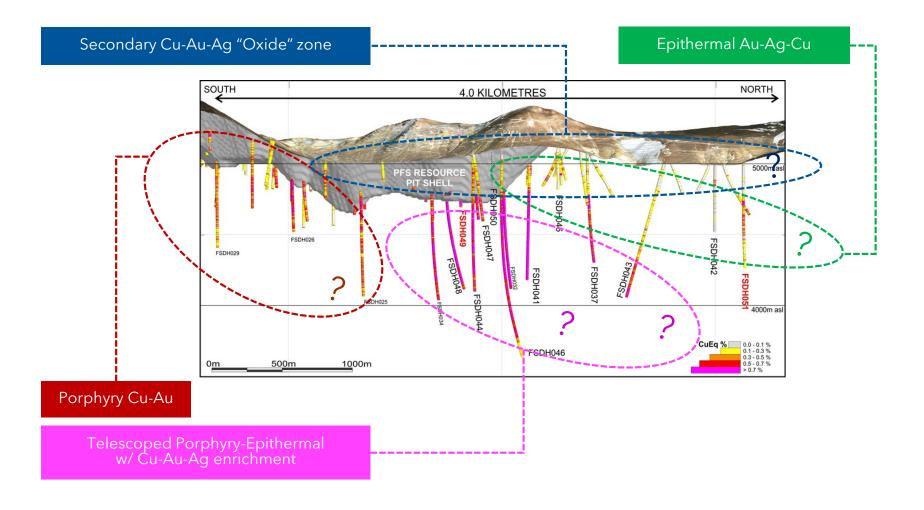


# FILO DEL SOL – GEOLOGY

### A CLUSTER OF MINERALIZATION



- » Clustering of different types of mineralization styles all in one deposit
- » Repeated, overlapping episodes of mineralization
- » Rare, large scale copper mineral upgrading process
- » A dumping ground for copper, gold & silver



# **RESULTS**

### HIGHLIGHT HOLES

**FSDH032:** 

total intercept of **1,009m** @

0.95% CuEq

FSDH041:

total intercept of **858m** @

1.80% CuEq

**FSDH046:** 

total intercept of 1,378m @ 0.71% CuEq

FSDH054:

total intercept of 1,224m @ 1.26% CuEq

FSDH055A:

partial intercept of 64m @

FSDH055C:

total intercept of **1,338m** @

1.33% CuEq

1,214 g/t Ag

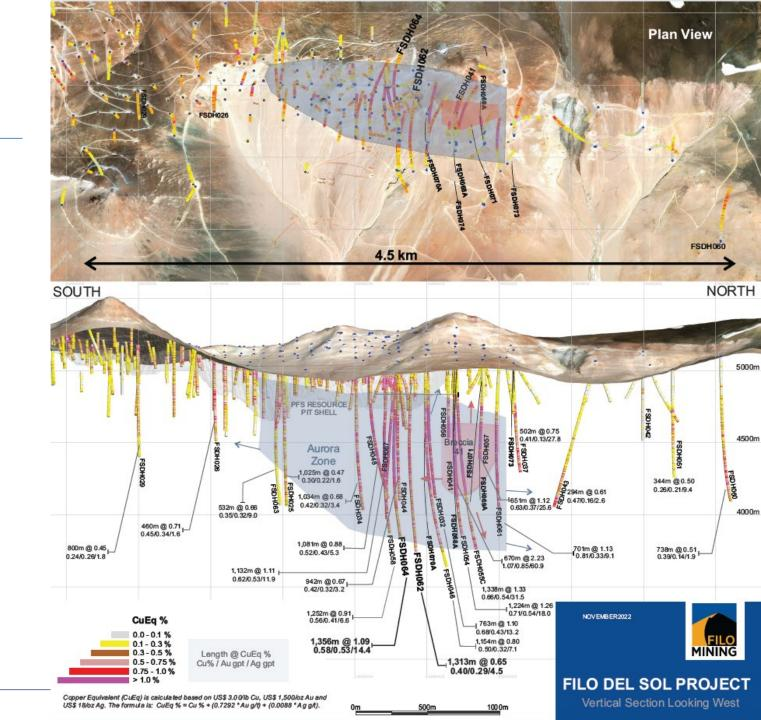
FSDH057:

partial intercept of 11.1m @ 17.6% CuEq

FSDH064: total

intercept of **1,356m** @

1.09% CuEq

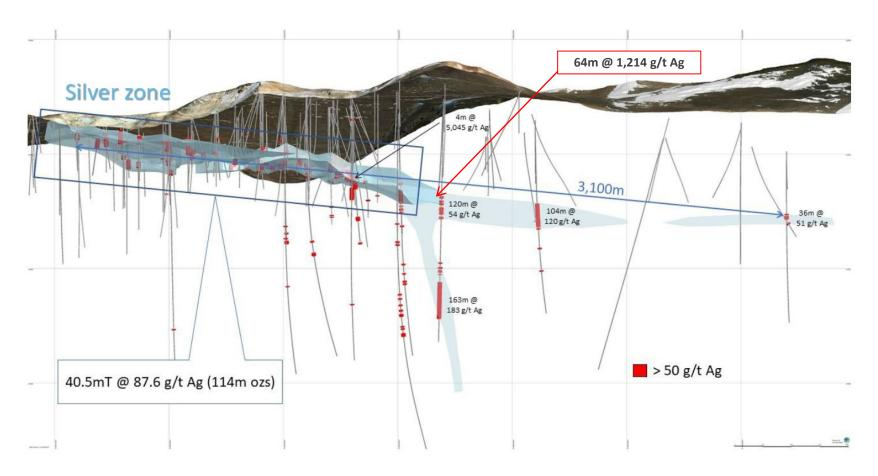


# FILO DEL SOL – COPPER-GOLD-SILVER

### SILVER ZONE - RESULTS FROM FSDH055A (JAN 12, 2022)

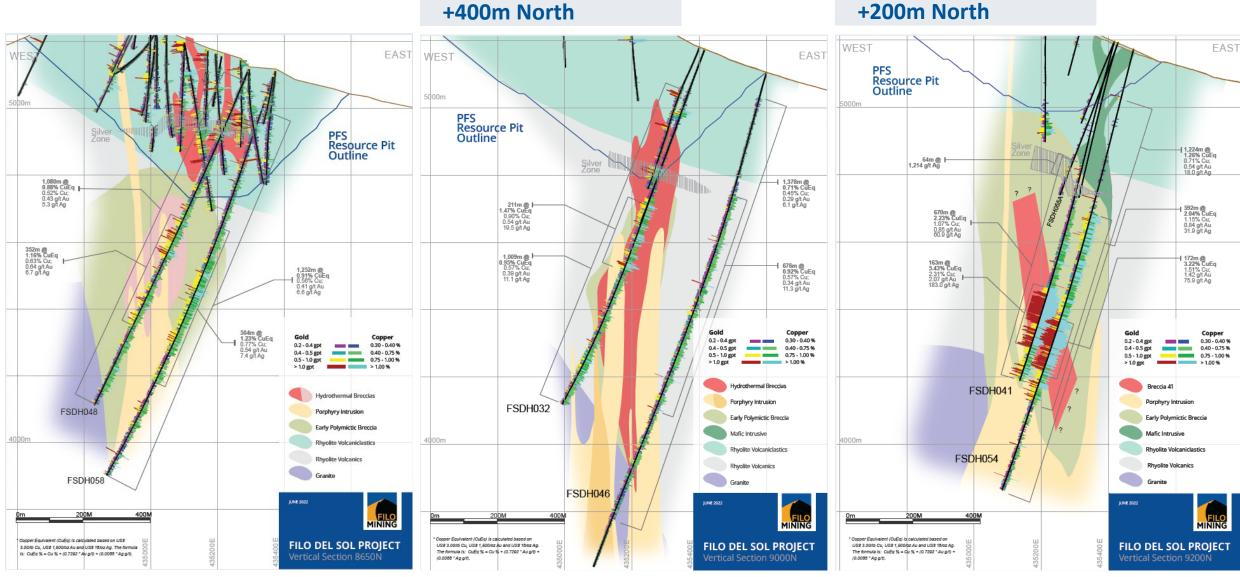


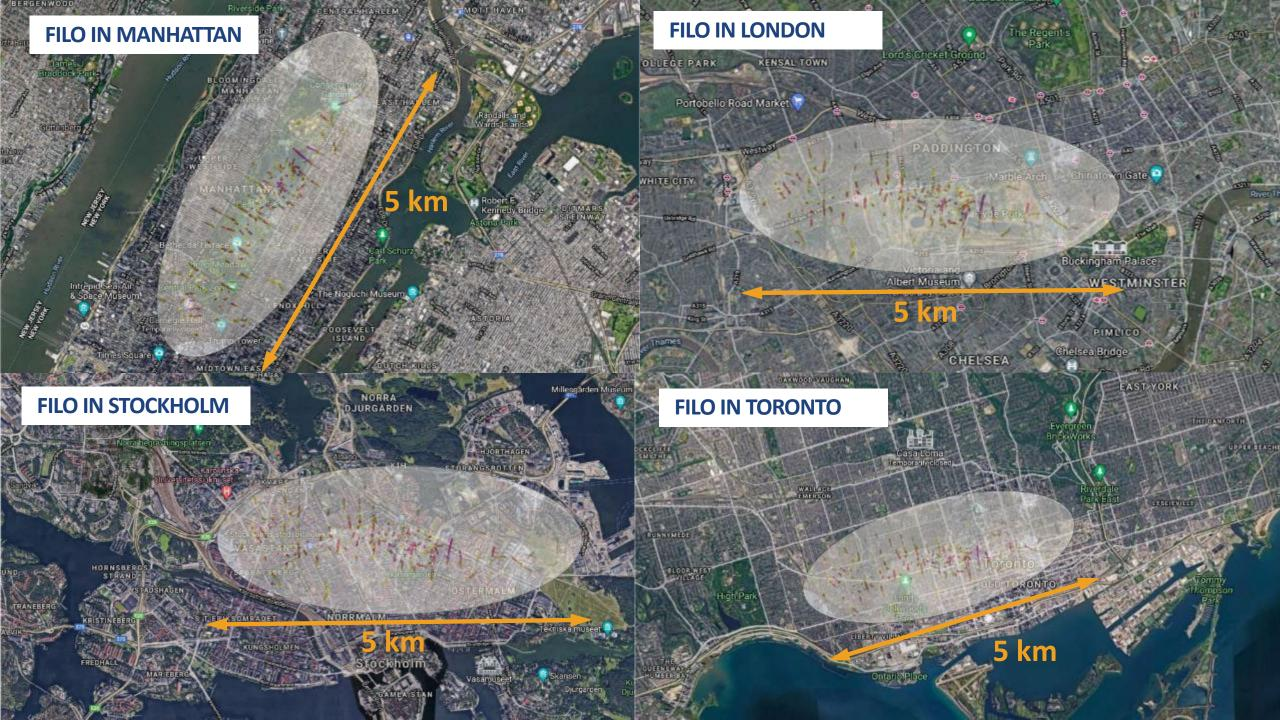
- » Drilling over the past two seasons has extended the known, flat-lying silver zone over more than 3km strike
- FSDH055A retuned this highest-grade intersection on the project to date:
   64m @ 1,214 gpt Ag and 0.49 gpt Au
- » Ranks as one of the top silver intercepts globally in the past decade
- » Adds evidence that the area around FSDH041 is one of the centres of the system.



# **VERTICAL SECTIONS (EAST-WEST)**








# FILO DEL SOL

# FILO MINING

### SIZE & GRADE




Hole-ID	From (m)	To (m)	Length (m)	Cu %	Au g/t	Ag g/t	CuEq % <sup>1</sup>
FSDH041	188.0	1,046.0	858.0	0.86	0.70	48.1	1.80
incl	376.0	1,046.0	670.0	1.07	0.85	60.9	2.23
incl	780.3	943.3	163.0	2.31	2.07	183.0	5.43
and incl	780.3	864.0	83.7	3.13	2.40	272.2	7.27



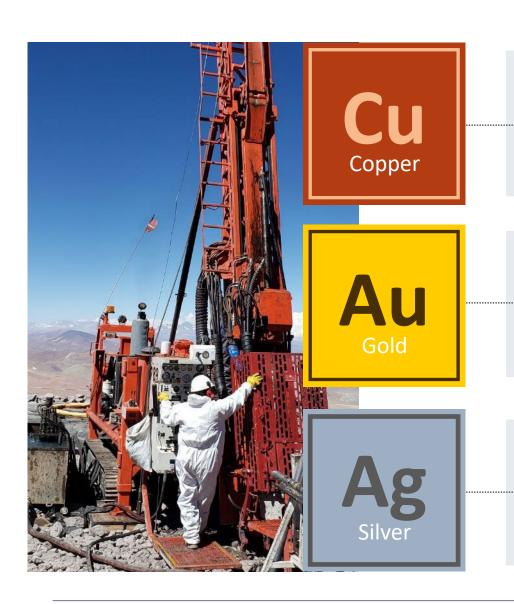
4.1% Cu, 4.4 g/t Au, 472 g/t Ag = **11.5% CuEq**<sup>1</sup>

<sup>&</sup>lt;sup>1</sup> Copper Equivalent ( CuEq ) is calculated based on US\$ 3.00/lb Cu, US\$ 1,500/oz Au and US\$ 18/oz Ag. The formula is: CuEq% = Cu% + (0.7292 \* Au g/t) + (0.0088 \* Ag g/t).



# FILO DEL SOL – PFS RESULTS SUMMARY – OXIDES ONLY





After-Tax NPV (8%)

\$1.28b

Avg. Annual **Cu** Production

67 kt

After-Tax IRR

23%

Payback

3.4 Yrs

Avg. Annual Au Production

159 koz

C1 Cash Cost

\$1.23/lb CuEq

Avg. Annual **Ag** Production

8,653 koz

# FILO DEL SOL PROJECT ECONOMICS – OXIDES ONLY

Motals Drices



After Tay IDD

### PFS SENSITIVITY TO METALS PRICES

	(Cu \$/lb) / (Au \$/oz) / (Ag \$/oz)	(\$)	(%)
PFS Case	\$3.00 / \$1,300 / \$20	\$1.28 B	22.7%
	\$3.50 / \$1,550 / \$23	\$1.95 B	28.9%
	\$4.00 / \$1,800 / \$26	\$2.61 B	34.6%
	\$4.50 / \$2,050 / \$29	\$3.26 B	39.7%

After Tay NIDVOV

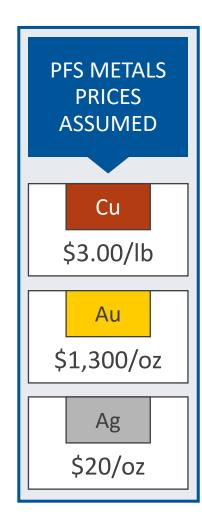


# PRE-FEASIBILITY RESULTS — OXIDES ONLY

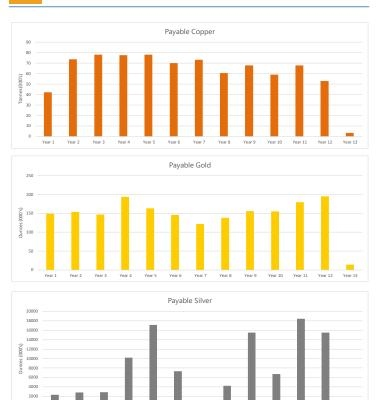


### FILO DEL SOL – PFS RESULTS – January 2019

Pre-Tax NPV (8%)	(\$B)	\$1.86
Pre-Tax IRR	(%)	27%
After-Tax NPV (8%)	(\$B)	\$1.28
After-Tax IRR	(%)	23%
Undiscounted After-Tax Cash Flow	(\$B)	\$3.23
Initial Capital Cost	(\$B)	\$1.27
Sustaining Capital Cost	(\$B)	\$0.22
Life of Mine C1 Cash Cost (co-product)	(\$/lb CuEq)	\$1.23
Nominal Process Capacity	(t/d)	60,000
Mine Life	(yrs)	13
Avg. annual copper produced	(t)	67,000
Avg. annual gold produced	(oz)	159,000
Avg. annual silver produced	(oz)	8,653,000
Avg. copper process recovery	(%)	80%
Avg. gold process recovery	(%)	70%
Avg. silver process recovery	(%)	82%



# ANNUAL METAL PRODUCTION PROFILES



A National Instrument 43-101 – Standards of Disclosure for Mineral Projects ("NI 43-101") Technical Report, entitled "NI 43-101 Technical Report, Pre-feasibility Study for the Filo del Sol Project", dated February 22, 2019, with an effective date of January 13, 2019, that summarizes the results of the PFS and incorporates the initial mineral reserve statement for Filo del Sol is available on SEDAR <a href="https://www.sedar.com">www.sedar.com</a> and on the Company's website (the "Technical Report"). For readers to fully understand the information in this presentation, they should read the Technical Report in its entirety, including all qualifications, assumptions and exclusions that relate to the PFS. The Technical Report is intended to be read as a whole, and sections should not be read or relied upon out of context.

# ENVIRONMENTAL, SOCIAL AND GOVERNANCE (ESG)



### SUPPORTED BY THE LUNDIN FOUNDATION - LAYING THE STRATEGIC GROUNDWORK FOR RESPONSIBLE MINERAL DEVELOPMENT

**PURPOSE** 

Unlock a world-class asset for the green economy through responsible exploration

**ESG COMMITMENT** 

Our commitment to responsible exploration involves engaging in environmental and climate stewardship, operating a safe and diverse workplace, demonstrating accountability, integrity and transparency, and building community trust.

**PRIORITIES** 

&

UN Sustainable Development Goals

Climate & Environmental Stewardship





Safe & Diverse Workplace





**Good Governance** 





### **Community Trust**





**GOALS** 

Engage in climate and environmental stewardship that avoids, minimizes or offsets impacts

Provide a zero-harm workplace that is diverse and inclusive

Demonstrate
accountability, integrity
and transparency in
alignment with
international standards

Build trust through openness, respect, and contributing to community resilience and prosperity

**AREAS OF FOCUS** 

- Water
- Climate change
- Glaciers
- Land & biodiversity
- Health & safety
- Diversity & inclusion
- Employee engagement
- Management systems
- ESG reporting

- Local capacity building
- Public health

# PROVEN TRACK RECORD

### **EXPERTISE & LEADERSHIP DRAWN FROM THE LUNDIN GROUP OF COMPANIES**





**JAMIE BECK President & CEO** Former VP, Corporate Development and Projects of Josemaria Resources and Filo Mining.



**IAN GIBBS** CFO Senior financial executive. Former CFO of Josemaria Resources and Africa Oil.



**BOB CARMICHAEL VP Exploration** Senior exploration geologist. Shared role with NGEx Minerals Ltd. and Josemaria Resources Inc.



ARNDT BRETTSCHNEIDER **VP Operations & Projects** Previously VP Technical Services for Josemaria. 25 years of international mining, project development and consulting experience



TREVOR D'SA **VP** Corporate **Development & IR** More than 12 years of experience in capital markets.



**DIEGO CHARCHAFLIE** South American GM Geologist with more than 28 years working with the Lundin Group of Companies.



**ADAM LUNDIN** Chair Former President & CEO of Filo Mining and Josemaria Resources Inc. Chair of Lundin Mining.



JAMIE BECK **President & CEO** Former VP, Corporate Development and Projects of Josemaria Resources and Filo Mining.



**ALESSANDRO BITELLI** Executive VP and Chief Financial Officer of Lundin Gold.



**ERIN JOHNSTON Managing Director** of the Lundin Foundation.



CARMEL DANIELE Over 25 years of natural resources investment experience.



**WOJTEK WODZICKI** CEO NGEX Minerals, former CEO Josemaria Resources, Filo Mining.



**WILLIAM LUNDIN** COO of International Petroleum Corp.



President & CEO of Lundin Gold.



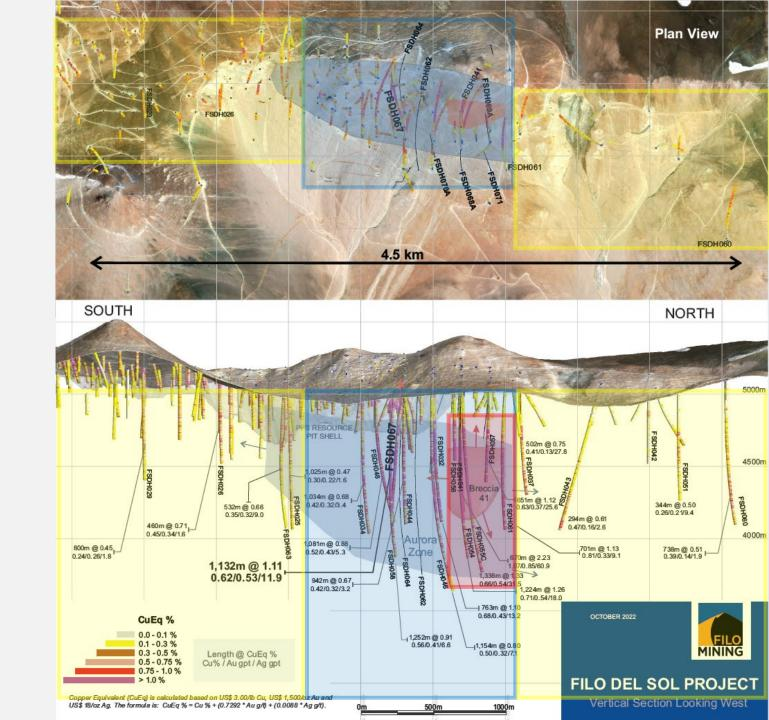
# EXPLORATION PLANS

### **3 KEY EXPLORATION OBJECTIVES THIS SEASON**

Define the high-grade zone around **Breccia 41** 

Aurora Zone - focus on developing a comprehensive geological model

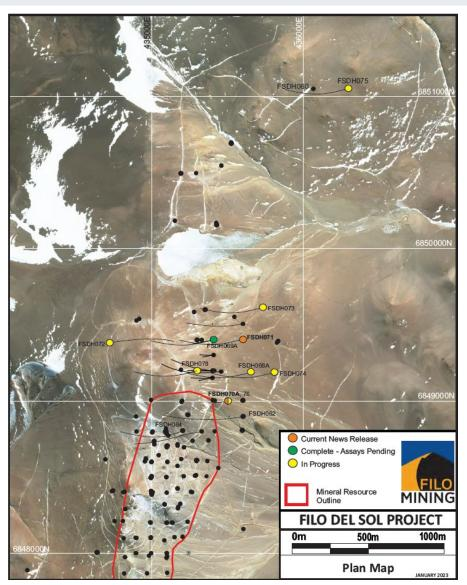
Exploration to the North & South – find the edges of the system.



# **NEXT STEPS & OUTLOOK**

### **OUR MOST AMBITIOUS PROGRAM EVER**





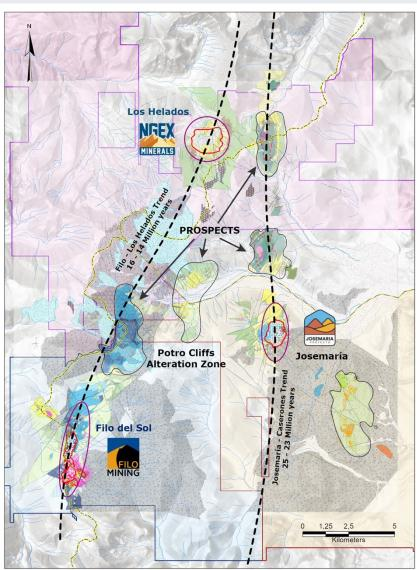
### **WHAT'S NEXT**

- » Currently 8 drills active on site;
- » Two, brand new, state-of-the-art diamond rigs now drilling
- » Operating plan will ramp up to 11 drill rigs active on site, with an estimated 40,000m of drilling in 2023
- » Data collected will be used to develop a comprehensive geological model; guiding further exploration and an eventual resource update
- » Metallurgical test work on the sulphides is planned, along with continued environmental baseline work
- » Monitor progress at Josemaria; fiscal stability and construction decision...the <u>Vicuña district</u> is taking shape

# VICUÑA: A GIANT COPPER DISTRICT IN THE MAKING

# FILO

### WHEN YOU FIND SOMETHING BIG, THINK BIGGER



### Giant in size, rare by nature

» Vicuña is an emerging giant copper-goldsilver district controlled by Lundin Group junior companies.

### Long runway of value creation

» A portfolio of world-class Cu-Au-Ag projects from PFS to mine development stage, plus several prospect to resource stage exploration projects, all within ~150 sq km area.

### **Lundin Group advantage**

» A discovery track record and project development abilities to realize the full potential of developing of an entirely new Cu-Au-Ag district.





Filo Mining | Corporate Presentation

# CONTACT US

filo-mining.com

### Filo Mining Corp.

Suite 2000 - 885 West Georgia Street Vancouver, BC, V6C 3E8 Canada

### FOR MORE INFORMATION CONTACT

### Trevor D'Sa

Investor Relations Canada info@filo-mining.com +1 604 689 7842

### **Robert Eriksson**

Investor Relations and Media Sweden reriksson@rive6.ch +46 70 111 2615



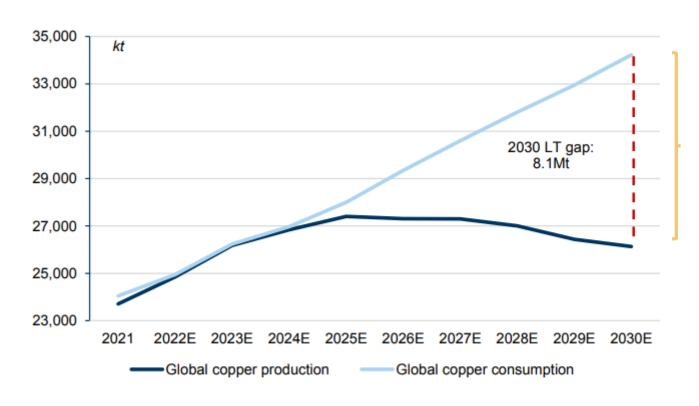


# WHY COPPER?



### » Copper fundamentals are strong;

- Lack of Investment: coming out of a cycle of depressed copper prices, limited new copper discoveries
- **Demand driving by Electrification, Infrastructure:** copper is the "Green" metal; infrastructure stimulus on the back of the pandemic
- Declining head grades, copper supply cliff: existing copper projects are producing less copper, and the majors are looking for their next projects




Demand is expected to significantly outstrip existing supply. Over 8Mt of new production is required to fill the gap in the next 7 years...

...and Filo is one of the few advanced projects that could fill this gap.

Source: Woodmac, Goldman Sachs Global Investment Research

# INDICATED AND INFERRED RESOURCE





Cu INDICATED

**3.1** Billion lbs

Cu INFERRED

1.0 Billion lbs



Au INDICATED

**4.4** Million oz

Au INFERRED

**1.8** Million oz



Ag INDICATED

**146.9** Million oz

Ag INFERRED

34.8 Million oz

Refer to slide 27 for additional details regarding the reporting of the Filo del Sol resources statement.

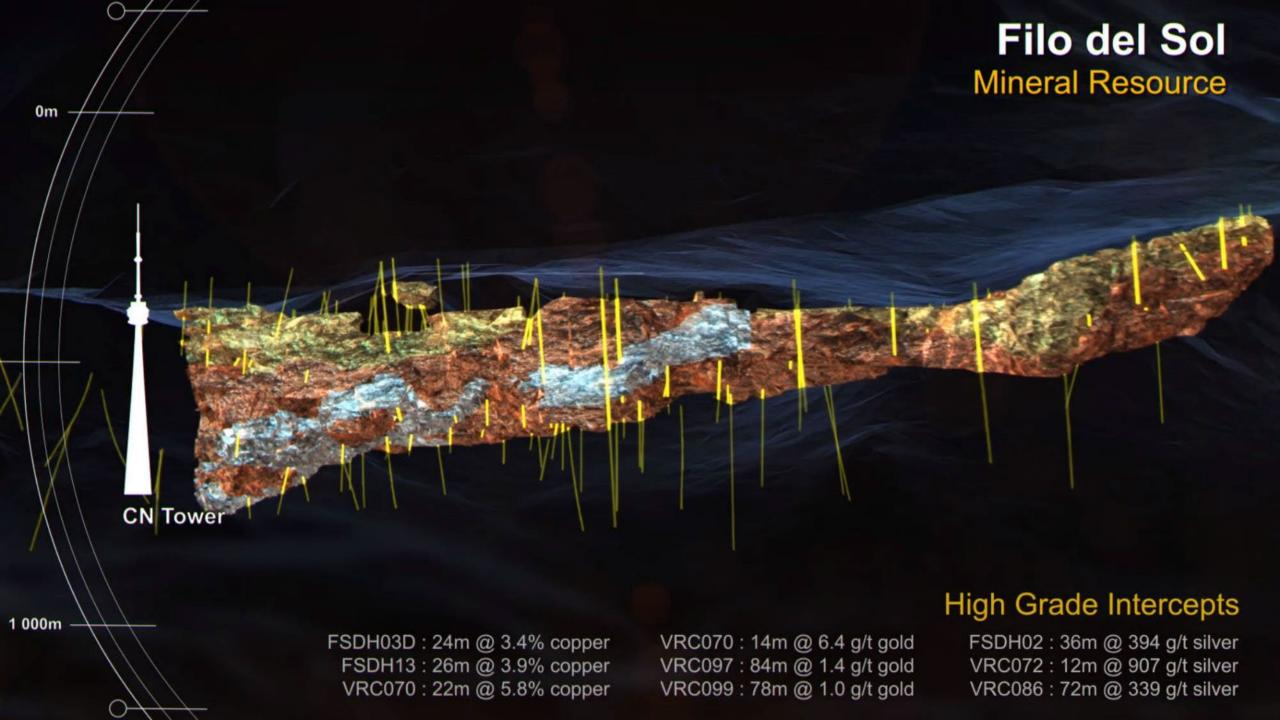
# MINERAL RESOURCE



			Tonnes	Cu	Au	Ag	Lbs Cu	Ounces Au	Ounces Ag
Zone	Cutoff	Category	(millions)	(%)	(g/t)	(g/t)	(millions)	(thousands)	(thousands)
Oxide	* See notes	Indicated	349.6	0.34	0.32	12.6	2,656	3,623	141,364
Oxide		Inferred	103.9	0.26	0.32	8.7	585	1,083	29,067
Culphida	0.30% CuEq	Indicated	75.5	0.27	0.34	2.2	451	813	5,374
Sulphide		Inferred	71.2	0.30	0.33	2.5	469	751	5,743
Total Control		Indicated	425.1	0.33	0.32	10.7	3,107	4,436	146,738
Total		Inferred	175.1	0.27	0.33	6.2	1,054	1,834	34,811


### Notes to accompany Filo del Sol Mineral Resource table:

- 1. Mineral Resources have an effective date of 11 July 2018;
- 2. The Qualified Person for the resource estimate is James N. Gray, P.Geo. of Advantage Geoservices Ltd.;
- 3. The Mineral Resources were estimated in accordance with the CIM Definition Standards for Mineral Resources and Reserves;
- 4. Sulphide copper equivalent (CuEq) assumes metallurgical recoveries of 84% for copper, 70% for gold and 77% for silver based on similar deposits, as no metallurgical testwork has been done the Sulphide mineralization, and metal prices of \$3/lb copper, \$1300/oz gold, \$20/oz silver. The CuEq formula is: CuEq=Cu+Ag\*0.0089+Au\*0.5266;
- $5. \ \ \text{All figures are rounded to reflect the relative accuracy of the estimate;}$
- 6. Mineral Resources are not Mineral Reserves and do not have demonstrated economic viability;
- 7. The resource was constrained by a Whittle® pit shell using the following parameters: Cu \$3/lb, Ag \$20/oz, Au \$1300/oz, slope of 45°, a mining cost of \$2.50/t and an average process cost of \$13.26/t;
- 8. Cutoff grades are 0.2 g/t Au for the AuOx material, 0.15% CuEq for the CuAuOx material and 20 g/t Ag for the Ag material. These three mineralization types have been amalgamated in the Oxide total above. CuAuOx copper equivalent (CuEq) assumes metallurgical recoveries of 82% for copper, 55% for gold and 71% for silver based on preliminary metallurgical testwork, and metal prices of \$3/lb copper, \$1300/oz gold, \$20/oz silver. The CuEq formula is: CuEq=Cu+Ag\*0.0084+Au\*0.4239.



# PRE-FEASIBILITY LAYOUT





## PROBABLE MINERAL RESERVES





### FILO DEL SOL MINERAL RESERVE STATEMENT (@ 0.01 \$/T NVPT CUT-OFF)

	Tonnage	Grade				Contained Metal		
Category (all domains)	(Mt)	Cu (%)	Au (g/t)	Ag (g/t)	NVPT (\$/t)	Cu (M lbs)	Au (K oz)	Ag (K oz)
Proven	_	_	_	_	_	_	_	-
Probable	259.1	0.39	0.33	15.1	25.30	2,226	2,764	126,028
Total Proven and Probable	259.1	0.39	0.33	15.1	25.30	2,226	2,764	126,028

### Notes to accompany Filo del Sol Mineral Reserves table:

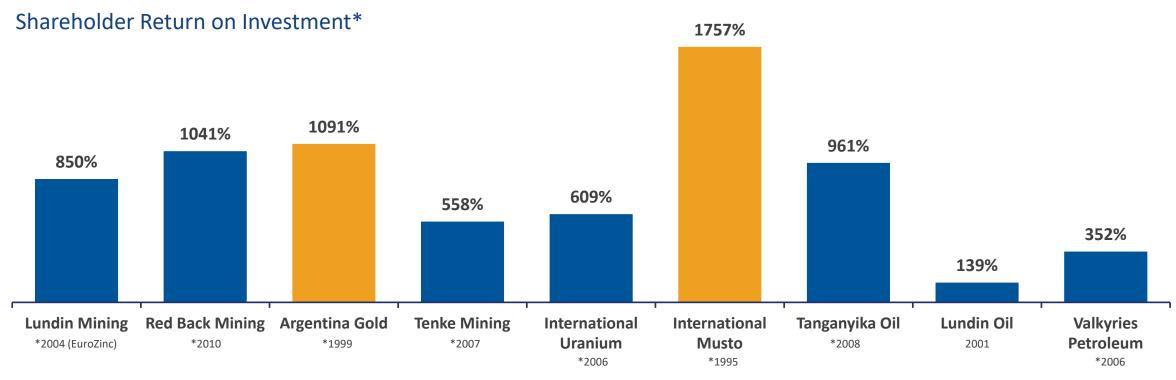
- 1. Mineral Reserves have an effective date of 13 January 2019. The Qualified Person for the estimate is Mr. Jay Melnyk, P.Eng. of AGP Mining Consultants, Inc.
- 2. The Mineral Reserves were estimated in accordance with the CIM Definition Standards for Mineral Resources and Reserves;
- 3. The Mineral Reserves are supported by a mine plan, based on a pit design, guided by a Lerchs Grossmann (LG) pit shell. Inputs to that process are:
  - Metal prices of Cu \$3.00/lb, Ag \$20/oz, Au \$1300/oz;
  - Mining cost of \$2.00/t;
  - An average processing cost of \$9.73/t;
  - General and administration cost of \$2.02/t processed;
  - Pit slope angles varying from 29 to 45 degrees, inclusive of geotechnical berms and ramp allowances;
  - Process recoveries were based on rocktype. The average recoveries applied were 83% for Cu, 73% for Au and 80% for Ag, which exclude the adjustments for operational efficiency and copper recovered as precipitate which were included in the financial evaluation;
- 4. Dilution and Mining Loss adjustments were applied at ore/waste contacts using a mixing zone approach. The volumes of dilution gain and ore loss were equal, resulting reductions in grades of 1.0%, 1.3% and 1.0% for Cu, Au and Ag respectively;
- 5. Ore/Waste delineation was based on a Net Value Per Tonne (NVPT) breakeven cut-off considering metal prices, recoveries, royalties, process and G&A costs as per LG shell parameters stated above;
- 6. The life-of-mine (LOM) stripping ratio in tonnes is 1.52:1;
- 7. All figures are rounded to reflect the relative accuracy of the estimate. Totals may not sum due to rounding as required by reporting guidelines.

# **LUNDIN GROUP**



### A HISTORY OF CREATING VALUE FOR SHAREHOLDERS IN ARGENTINA

The Lundin Group of Companies has a record of creating substantial value for shareholders. Past projects have generated some \$15.8 billion.



<sup>\*</sup> Year is date of takeover, except Lundin Mining and International Uranium where the year is immediately preceding merger